

www.BrodheadsTU.org


FEBRUARY, 2012



Sign Up TODAY!

Next Meeting:
FEBRUARY 8, 2012
ANNUAL
FLY-TYING
ROUND ROBIN!

Inside this issue...





Scott Cesari's
FLY OF THE MONTH
Now on page 11!

The Home Pool — Tom Battista

President, Brodheads Chapter of Trout Unlimited

e-mail: mooseowl511@gmail.com

(570) 236-1734

OFFICERS PRESIDENT

Tom Battista 145 Heiney Lane Kunkletown, PA 18058 (570) 236-1734

VICE PRESIDENT

Todd Burns 311 Crestmont Street Pen Argyl, PA 18072 (610) 863-7655

TREASURER

Eric Baird 267 3rd Street Pocono Pines, PA 18350 (570) 355-0165

SECRETARY

Bob Stevens 2780 Rimrock Drive Bartonsville, PA 18321 (570) 629-2922

BOARD MEMBERS

Don Baylor 521 Quail Ridge Lane Stroudsburg, PA 18360 (570) 992-3558

Gerry Bortz 5213 Laurel Loop Swiftwater, PA 18370-7719 (570) 895-1099

Michael Brong RR#3 Box 3837 East Stroudsburg, PA 18301 (570) 807-7020

> Scott Cesari 1986 Totts Gap Road Bangor , PA 18013 (570) 897-5830

Will Daskal 1109 Daniel Court Saylorsburg, PA 18353 (610) 381-6188

Bob Eddy HC 88 Box 1592 Pocono Lake, PA 18348 (570) 646-0803

Ed Filipkowski 2171 Wallace St. Stroudsburg, PA 18360 (570) 424-1856

Bob Hosko 711 Flagler St. Stroudsburg, PA 18360 (570) 421-7302

Ron Mishkin RD #3, Box 3253 Stroudsburg, PA 18360 (570) 629-0586

Joe Sadoski RR #1, Box 27A Tannersville, PA 18372 (570) 629-8522



hile I'm writing this column, it's a balmy forty-five degrees outside and you could fish using nymphs. If you worked the bottom slowly and got your drift just right, into the holding position of a trout, you could be successful. Normally at this time of year, it is much colder and ice fishing would be the norm. The ice on any pond or lake is not thick enough to be safe to go out on, and the Tobyhanna Conservation Association has postponed their ice harvest until Saturday, February 18, to insure a safe thickness.

Brodhead Chapter has been busy teaching fly tying during January to about fifteen people under the leadership of our head instructor Scott Cesari and many dedicated volunteers. I hope the participants of the course will join us as members of our TU chapter and become active TU volunteers.

Scott will be instructing an exciting new class in Intermediate Fly Tying on February 25 and March 3. He will be building on the techniques taught in the basic class, and you will learn four new patterns, as well as how to prepare the materials with which to tie.

Hopefully, they will join with many of you and me at the February 8 General Membership Meeting to tie flies and learn techniques that we all develop as individuals as we tie flies. The Board has suggested that we donate flies tied at the February meeting to Project Healing Waters for the veterans and Casting for Recovery (breast cancer survivors). If we clean out our fly boxes, we can probably have enough flies to also donate to the Rivers Conservation School that PATU runs. They are interested in batches of three dozen of each pattern to provide one fly of each pattern to each student.

We need suggestions for candidates to send to the PATU Rivers Conservation School. They are already looking for applicants for this summer's group. If you know of a deserving youngster between the ages of fourteen and sixteen, please contact Bob Stevens with contact information. The early application period is now open, and they will be notified

by March 31. Candidates must fill out an application, write an essay, and provide information from a teacher in their school.

Don Baylor suggested that other chapters have trips to fish together. We recently formed a new Trips Committee, and after just one meeting, they developed our first chapter fly fishing venture! The committee has finalized our first chapter trip to fly fish the weekend of May 11-13 on New York's legendary Beaverkill-Willewemoc system, a.k.a. the BEA-MOC! You will find a flyer with all the details in this issue of Streamside Asides, as well as on the chapter's official website. (SEE PAGE 4.) You should already have received an e-mail with the flyer attached. There are a limited number of spaces available. The trip costs only \$100 per person, including 2-night's lodging, fishing location maps, a hatch chart and driving directions. Members would car pool to Horton, NY, sharing meal and gas/travel expenses. During the trip, we will also make a visit to the historic Catskill Fly Fishing Museum. If you are interested, please get your check for the full amount to Eric Baird, our Chapter Treasurer. It might also be a good idea if you called Eric (570-355-0165) to see if there are still available spots for this trip because we expect it to sell out very quickly!


Remember, our annual Banquet is March 31! Tickets can be ordered from Eric Baird, or contact any Board member. April 14 is our Opening Day Fishing Contest at Brodhead Park Pond for kids under 12 years; I hope to see you there with a kid in tow! April will be a very busy month with training opportunities and chances to expose others to fly fishing.


The PATU youth committee has scheduled an opportunity for youth out in State College on Spruce Creek for a mentored fishing trip. This trip will take place on April 29. Joe Humphreys will give a casting and fishing demonstration. Greg Hoover will give a talk on local Fly Fishing Entomology. Participating youth will fish from 1:00-4:30 pm. All fishing will be done form shore, no wading. There will be a dinner from 5:00-5:45 pm. Adults may fish after dinner. Everyone must depart the area after dark.

This spring brings a lot of potential for involvement I hope we can get more members involved in these events. Remember, every event you participate in gives you another chance in the rod and reel package to be raffled off in June at the picnic.











JOIN US FOR 3-GLORIOUS DAYS FLY-FISHING THE HISTORIC WATERS OF THE CATSKILL MOUNTAINS!

May 11, 12 & 13!

Lodgings at the popular RIVERSIDE CAFÉ & LODGE (Formerly the Silver Fox) — just 17 minutes from Roscoe and the legendary Junction Pool. Fish the same spots as the immortals: Lee & Joan Wulff, Art Flick, the Darby and Dette families! 10 minutes from the East Branch and 20 minutes from the Willowemoc Creek and Livingston Manor. It's the perfect hub from which to fly fish the great streams of NY's Catskill Mountains! Fishing access is excellent, with many nearby trout streams. Fly fishing shops and supplies are nearby, including an Orvis shop in Roscoe and Fur, Fin & Feather in Livingston Manor. The Catskill Fly Fishing Center & Museum is just 25 minutes away — a great place to visit!


Out-of-pocket car-pooling travel costs and daily meal expenses to be shared during the trip by each vehicle's occupants. Your only up-front Chapter cost is for 2-night's lodging (5/11 & 5/12) and all printed materials (fishing area maps, travel directions, local hatch chart) @ just \$100 for the entire weekend! FOR YOUR CONVENIENCE, an informative Power Point presentation will be available at the April 11th General Meeting to highlight the area streams, local pool locations and probable local hatches — all the information you'll need to make this ground-breaking trip a grand success! Send your full payment payable to the "BRODHEAD CHAPTER OF TROUT UNLIMITED" @ \$100 per person to:

ERIC BAIRD, 267 3rd Street, Pocono Pines, PA 18350 (570) 355-0165

There are only 10 rooms available at the lodge, with 2-people sharing each room; thus, bookings will be strictly on a <u>first-come basis</u> — no exceptions. We anticipate a big response; so, <u>if you want to enjoy this historic trip</u>, get your payment to <u>Eric NOW!</u>

NAME:	PHONE:	1
OTHER ANGLERS IN PARTY:		***
I WANT TO SHARE A ROOM WITH:		80
TOTAL NUMBER OF PEOPLE:	TOTAL NUMBER OF ROOMS NEEDED:	
ADDRESS:		8
EMAIL:		

CHAPTER CALENDAR



February 2012

Board Meeting – Feb. 1 @ 7:30p General Meeting – Feb. 8 Fly Tying Round Robin @ 7:30 pm Basic Fly Tying Make-Up Class (Session #3) - Feb. 11 from 1-3p Intermediate Fly Tying Class — Feb. 25 & Mar. 3 @ 9:00am @ MCEEC

March 2012

Board Meeting – Mar. 7 @ 7:30p Annual Fly Fishing Seminar @ MCEEC-Mar. 10 ANNUAL BANQUET - Mar. 31

April 2012

Board Meeting – Apr. 4 @ 7:30p General Meeting — Apr. 11 @ 7:30 pm: Fly-Fishing the BEA-MOC System

Kid's Trout Fishing Contest — Apr. 14 @ 8-10 AM @ Brodhead Pond

Fly Fishing Workshop @ Zachy's Pond – Apr. 21

Note: The Fly Tying Round-Robin, all General Meetings, the Annual Fly Fishing Symposium and all Fly Tying Classes, will be held in the Education Room of the Monroe County Conservation District Office on Running Valley Road in Bartonsville, PA.

Brodhead IU.o

FISHING BUDDIES WANT YOU!

he 2011 cadre of available Brodhead TU anglers who have volunteered their services for Gerry Bortz' Fishing Buddies Program are now ready to receive calls for the upcoming spring 2011 fishing season. Kindly plan ahead; don't call the night before you want to go fishing and expect the availability of one of our volunteers. Please save this page and know that caring members of YOUR chapter are here to help any fledgling fly-fishers with "getting their feet wet" in one of our lovely local streams. The following BTU chapter members have generously offered their time and expertise to assist fellow BTU members in learning the local waters: Eric Baird (570-355-0165; evenings & weekends; Tobyhanna, Hickory Run & Devil's Hole); Tom Battista (610-681-6307; Sunday mornings; any stream); Gerry Bortz (570-895-1099; weekdays; Brodhead & McMichaels Creeks); Scott Cesari (570-897-5830; Evenings & weekends; any streams); Will Daskal (610-381-6188; call for availability); Jeff Heberley (570-421-3184; any time; anywhere); Glenn Hessler (570-629-5492; weekends; Brodhead & McMichaels Creeks); Tom Magera (570-977-4381; weekdays in the morning & weekends any time; any stream); Eric McLendon (610-863-9097; anytime; anywhere); Ron Mishkin (570-460-5031; evenings & weekends; Brodhead & McMichaels Creeks and others); Frank Russo (570-839-3436; any time; anywhere); and John Schriever (570-722-9797; anytime; anywhere).

on Baylor now chairs our chapter's FISHING TRIPS COMMITTEE so that we can add fishing trips to our litany of exciting BTU events and activities. The first trip has been set for May 11-13. (See the flyer on page 4 of this issue!) If you have a destination in mind that would be a great spot for a group of us to visit for a day, multi-day, or weekend fly fishing excursion, please share your ideas and information with Don @ (570) 992-3558! We're really looking forward to spicing up our chapter's activities and in getting more of our members involved in all things BTU. Also, remember that YOU can fill our a free raffle ticket AT EVERY CHAPTER ACTIVITY to win a gorgeous fly rod. The drawing will take place at our annual June picnic next year!

*** IF YOU HAVEN'T ALREADY SIGNED UP TO RECEIVE YOUR NEWSLETTER ELECTRONICALLY, PLEASE DO SO TODAY! ***

ith the January, 2012 issue of our monthly newsletter, *Streamside Asides*, we switched over to 100% electronic information sharing and electronic newsletter distribution, saving the chapter about \$200 per monthly issue to print, process and mail it via the US Postal Service. *Now, that cash that is being put to conservation programs and other useful stream projects.*

If you haven't already done so, please get on board with the transition to an all-electronic digital newsletter distribution and save our chapter a boatload of money every year! Simply send an email to Will Daskal at either of the following email addresses: wdaskal@ptd.net or brodheadtu@yahoo.com. Our editor will create a special blind-CC contact group for BTU for the distribution of our newsletter, Streamside Asides, as well as any official notices and flash chapter conservation and/or activities messages that may be specifically approved by the Chapter President, the Executive Committee and/or the Board of Directors. All missives will be mailed via a blind-CC, and no third party distribution will be made, assuring your personal privacy!

When you send Will your email, please <u>indicate "NEWSLETTER SIGN-UP"</u> IN THE SUBJECT LINE and <u>WRITE YOUR FULL NAME AND EMAIL ADDRESS</u> IN THE BODY SECTION. Will will do the rest.

You do have the right to refuse to receive newsletters electronically via email; <u>however</u>, <u>if you opt</u> <u>out of digital distribution</u>, and refuse to get it electronically in your inbox, you will be able to <u>access the newsletter only by logging into the BTU Chapter website and reading it in PDF format there, or from someone's computer.</u> Electronic subscribers will receive it more quickly.

Thank you for your cooperation!



Wayne's Cold Water Kids 2012

Wayne Harpster has again generously offered young fly anglers a chance to fish the storied waters of the central PA's *Spruce Creek*. The event will be held at his family's Evergreen Farm on Sunday April 29, 2012. He hopes to build on last year's success. This year again he will open both sections for the event. His goal is to provide the youngsters with a quality FF experience based on the good fishing on Spruce creek that is enhanced by education and guiding from a variety knowledgeable fly fishing adults. The day will be topped off with a group meal at the covered bridge on the lower water. A special thanks to the PA TU Youth committee for their work in recruiting our young anglers. With the team of PSU Fly Fishing and TU joining the Harpster's, we plan to once again make the day successful for all involved.

General Information

A maximum of one adult per every two students is requested. There is a limit of 50 Students and 25 adults for the program. We suggest that they use their own equipment. PSU equipment to loan in an emergency. All fishing is catch/release with no wading. They must have their own flies and they must be fished barbless. In an effort to give the anglers more room we will be using two separate areas. You may have to drive back and forth to your assigned beat area. Please plan accordingly. There will be two educational presentations available to involve the youths until beat assignments are made and it is time to start fishing.: Joe Humphreys — Casting and Fishing demo AND Greg Hoover — Local FF entomology. After Dinner Open Adult & Youth Fishing!! Depart site at Dark, but no later than 15min after sunset.

This is a wonderful mentoring event that offers young anglers, ages 12-15, to fish the storied waters of Spruce Creek in central Pennsylvania. The event will be held at Wayne Harper's Evergreen Farm (off of route 45) on Sunday April 29, 2012. If you have or know of any youth in your area that has fly fishing experience and would like the opportunity to fish Spruce Creek, we encourage you to contact TOM BATTISTA TODAY with the completed application and teacher recommendation!

There is a registration fee of \$10 per child that each chapter will provide for its students. If you are interested in attending please complete the application on page 8 and return it with the educator's recommendation letter to Tom; he will send you detailed directions and an agenda. For more information on the event please contact Tom Battista at (570) 236-1734 or mooseowl511@ptd.net. Registration deadline for the East Regions of the state is February 10th. After this date registration will be open statewide until March 9th. Please remember it is first come first serve, so make sure to have your registration in as soon as possible.

Pennsylvania Trout Unlimited Youth Activity Application Form

WAYNES COLD WATER KIDS FLYFISHING DAY SUNDAY APRIL 29, 2012 SPRUCE CREEK, PA

Last Name	First Name	Age	
Mailing Address:			
	Zip Code		
TU Chapter: BRODHEAD	CHAPTER OF TROUT UNLIN	<u>IITED</u>	
Home Phone:			
Email Address if any:			
Please note: by PATU Youth Coming conditions:	mittee Activity Board, this application can o	only be accepted if the applicant meets the qualify-	
Affiliated with Trout in the Cl Participated in First Cast Prog Affiliated with PA Trout Unlin	gram	e items below	
<u>CHI</u>	ILD'S RELEASE AND HOLD HARMLI	ESS AGREEMENT	
	(Must be signed by Parent o	r Guardian)	
tary participation in the activities	of the PA Trout Unlimited Youth Group.	form is for use to determine eligibility for volun- Disclosure of requested information is voluntary to participate in activities scheduled during the	
take all safety precautions necess foreseeable safety requirements a state that my child is in good head could foreseeable jeopardize his/liprecedent to my child being permilease, acquit, discharge, indemnifing of action, including personal injury whatever kind, name or nature in activity. This is Not a waiver of a	ary thereto, assuming sole and full personal are met to my personal satisfaction prior to a lth, physically fit to engage in this activity, her safety during such participation or be againted to engage or participate in such activity and hold harmless PATU and it's agents, ry, illness, death and property damage, cost any manner arising out of or in connection any medical treatment which my child may	the activity described above. I represent that I will I responsibility for ensuring that all reasonably my child's active participation in such activity. I and has no known medical condition which aggravated by such participation. As a condition ty, I, on behalf of my child, hereby forever reofficers, and employees from any and all causes ts, charges, claims, demands and liabilities of with my child's participation in the indicated need. I understand and agree that I may be held luct, or fraud while participating in this activity.	
Print Parent name or guardian		Date:	
Signature of Parent or guardian			

Brodhead Chapter

THE BRODHEAD CHAPTER OF TROUT UNLIMITED PROUDLY ANNOUNCES ITS 14TH ANNUAL



SATURDAY, MARCH 31st, 2012



AT THE

POCONO INNE TOWN

700 MAIN STREET, CORNER OF NO. 7TH ST. STROUDSBURG, PA

CASH BAR AT 5:30 PM DINNER AT 6:30 PM CONSERVATION PROGRAM BEGINS AT 7:30 PM

FUN-FILLED EVENING INCLUDES RAFFLE PRIZES OF RODS, REELS, FISHING EQUIPMENT, FISHING ACCESSORIES, CLOTHING, FINE ART; SPECIAL PRIZES FOR THE LADIES AND A SPECIAL CHILDREN'S DINNER MENU!

ADMISSION CHARGE IS JUST \$25.00 PER ADULT; \$12.50 PER CHILD PAYABLE IN ADVANCE...ACT NOW TO RESERVE A TABLE FOR EIGHT!

FOR TICKETS & PROGRAM INFORMATION, CONTACT ERIC BAIRD 570-355-0165 OR ERATBAIRD@FRONTIERNET.NET. IF YOU PREFER TO USE "\$NAIL-MAIL, JUST COMPLETE THE FORM BELOW AND MAIL IT WITH YOUR PAYMENT TO:



ERIC BAIRD 267 3RD STREET POCONO PINES, PA 18050


TICKET DEADLINE IS MARCH 15¹¹

CUTOFF NUMBER IS 175 SEATS!

Complete and return this portion with your check payable to: Brodhead Chapter of Trout Unlimited

Eric Baird, 267 3rd Street, Pocono Pines, PA 18050 HURRY! THE TICKET DEADLINE IS MARCH 15th!

☐ Yes, I'll be there! Send me, w \$12.50 each, totaling \$, w number of meals) Baked Salmon: _	hich I have enclosed.	. My ADULT dinner	
☐ I would like to reserve a table fo	r eight. 🔲 I would I	ike to reserve	_ Children's meals.
☐ I am unable to attend, but please	e accept my tax-dedu	ctible contribution	of \$
NAME:		PHONE:	
ADDRESS:			
EMAII ·			



Brodhead Chapter of Trout Unlimited



Stroud Township Brodhead Creek Park





Commission

36th Annual **Knights of Columbus Children's Trout Fishing Contest**



April 14, 2012

8:00 a.m. until 10:00 a.m. Registration 7:00 a.m.



Opening Day of Trout Season for children up to 12 years of age

at the pond at Brodhead Creek Park Rte. 191, just north of Big Wheel

LOTS OF PRIZES

donated by local merchants & major tackle manufacturers

Rain or Shine NO FEE... it's FREE!

Bring your own tackle and bait



2006 PA State Fly Tying Champion

2006 Federation of Fly Fishers World Champion

thought I'd start this year with my personal favorite fly, the *Bead Head Pheasant Tail Nymph*, tied on a curved shank hook. I find this to be a very productive pattern for our area, and I believe the curved shank gives it a more realistic, more alluring profile in the water. Make sure to tie a few of these for your box this coming season; you'll be happy you have them, I'm sure!



Bead Head Pheasant Tail Nymph

TYING STEPS

- 1. Load a bead onto the hook. Place the hook in the vice by the lower end of the bend. Try to keep the bend mostly exposed to facilitate the tying process.
- 2. Tie on the thread and make a thread base from behind the bead to partway around the bend of the hook. Return the thread to mid shank this will be where you start to tie in the tail.

<u>**Hook</u>**: Nymph 1XL to 2XL, #8 − 16</u>

Thread: Black, 6/0 **Head:** Copper bead

Tail: Pheasant tail fibers

Ribbing: Copper wire

Body: Pheasant tail fibers

Thorax: Peacock herl

Wing Case: Pheasant tail fibers

- 3. Maintaining proportions can be a little tricky with a curved shank hook, but with a little practice it's easy to master. Select and measure 3 or 4 pheasant tail fibers to create a tail that is equal to half the length of the shank (accounting for the curve of the hook.) It's easier to tie this in on top of the hook than at the bend (the vice jaws get in the way) and bind the fibers back along the shank of the hook until you reach the point where the tail should start. I try to have my tails angle down between 45 and 90 degrees, relative to the thorax of the fly.
- 4. Tie in a length of copper wire the same way, starting at mid-shank and binding the wire down to the shank to the point where the tail starts.
- 5. Now tie in a bunch of pheasant tail fibers at the bend where the tail/wire is attached, wrap the thread back toward the eye about 2/3 up the shank of the hook and wrap the fibers around the

hook in slightly overlapping turns to create the body. Again, the body should be about 2/3 the length of the fly (remember to account for the curve of the hook.)

- 6. Now counter-wrap the wire (e.g. wrap in the opposite direction) to create a rib over the body. Counter-wrapping reinforces the fragile pheasant tail fibers and creates a more durable fly.
- 7. Tie in another bunch of pheasant tail fibers by the tips, butts facing the bend of the hook, at the front of the body. This slip will later be folded over to form a wing case.
- 8. Bring your thread to just behind the bead, run out a good bit of it and make a loop of thread around one of your fingers. Pull your bobbin up such that both legs of the loop are resting on the shank of the hook behind the bead, and secure both legs to the shank from the bead to the front of the body (like tying a jam knot when starting the thread on the hook.) Now clip one leg of the loop to create a tag end of thread. This will be used to reinforce the peacock herl thorax you'll make in the next step. (NOTE: This step is hard to describe, but you can see the technique on the video "beginner fly tying tips part 8 the bead head pheasant tail nymph" on my website. Go to scottcesariflytying.com, click resources, click beginner fly tying class, and click on part 8 the Bead Head Pheasant Tail Nymph.)
- 9. Tie in a few strands of peacock herl at the front of the body, twist the herl and the tag end of thread into a rope, and wrap a meaty thorax up to the bead. Tie off and clip away the excess.
- 10. Pull the pheasant tail fibers forward to form a wing case, tie off and trim. Whip finish behind the bead, add a drop of head cement, and your bead head pheasant tail nymph is ready to fish!

As always, feel free to contact me with any questions at <u>www.scottcesariflytying.com</u>, smcesari@epix.net, or at 610-730-7928.

For those of you submitting a fly for the fly tying contest (which I hope you all will do), I will be looking at the following parts of the fly during the judging:

- Tail and thorax should be oriented 90 degrees to each other, or as close as possible to 90 degrees.
- Symmetry/equality of the counter-wrapped rib.
- Abdominal/thorax proportions of 2/3 to 1/3 respectively, accounting for the curvature of the hook.

Address Changes: KINDLY NOTE



If you have moved, or if you received a new physical address pursuant to the Monroe County 911E program, <u>only YOU can effect an address change</u> through National TU.


You can do it directly on the TU.org website by logging in to your account with your TU member number, or you can call them up directly at one of the fol-

lowing numbers: TOLL FREE: 1-800-834-2419; National Office: (703) 522-0200; Fax: (703) 284-9400 and make the change.

We cannot do it for you!

Brodhead Chapter *Trout Unlimited* P.O. Box 713 Bartonsville, PA 18321






If your membership is about to expire, why not take a moment out of your busy schedule now and renew today. Our chapter's conservation activities are ever-increasing, and we need your support!

More on the web @:
BrodheadTU.org



We wish to thank the following individuals and businesses for their continued support of our efforts:



This space available to advertise your event or business. For information and rates, contact Bob Stevens @ (570) 629-2922.

H nvision

lending group, Inc. Licensed by the PA Dept. of Banking

Barbara Williams Bs.Ms.

Branch Manager

806 Monroe Street Stroudsburg PA 18360 bwilliams@envisionlending.com

Phone: 570.421.4040 Fax: 570.421.4083 Toll-free: 888.335.1277

www.envisionmortgages4u.com



www.scottcesariflytying.com

Custom Boxes Framed Fly Art

(610) 730 - 7928 smcesari@epix.net Tying Lessons Presentations

2006 Pennsylvania State Fly Tying Champion 2006 Federation of Fly Fishers World Champion



Dunkelberger's Sports Outfitter

585 Main St., Stroudsburg, Pa. 18360




www.dunkelbergers.com

(570) 421-7950 Fax: (570) 421-7453



507 Main Street, Stroudsburg, PA 18360 Phone (570) 421-8077 • Fax (570) 421-8227 www.Kenandcompany.com



Ronald J. Mishkin

Telephone 570.421.9090 rmishkin@newmanwilliams.com www.newmanwilliams.com Fax 570.424.9739

P.O. Box 511 · 712 Monroe Street Stroudsburg, PA 18360-0511

GEORGE W. WESTERVELT, JR. Attornoy at Lau

(570) 421-6100 FAX: (570) 421-8027

706 MONROE STREET STROUDSBURG, PA 18360